ADM57535, ADM57537, ADK87617, ADP157601



Various Mazda and Ford models fitted with 1.4TDCi and 1.6TDCi engines





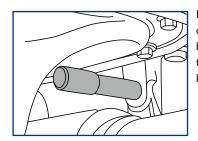


TIMING ALIGNMENT PIN SET

Blue Print's 'Timing Alignment Pin Set' ADM55501 is required to allow correct engine timing alignment which is vital when removing/replacing the timing belt on Mazda and Ford vehicles fitted with 1.4TDCi and 1.6TDCi engines.

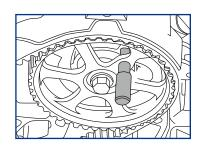
Note: Blue Print 'Timing Alignment Pin Set' - ADM55501 - is for use on both SOHC and DOHC applications. On DOHC applications the timing belt drives one camshaft at the front of the engine. The second camshaft is driven by the first camshaft by means of an additional timing chain at the rear of the engine.

Pin 'A' is a crankshaft locking pin:



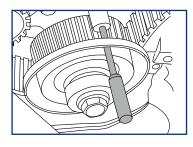
Pin 'A' is used to lock the crankshaft by locating in the back of the flywheel, allowing the crankshaft bolt to be loosened/re-tightened.

Pin 'B' is a camshaft sprocket alignment pin:

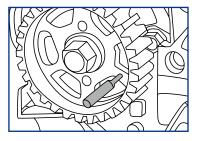


Pin 'B' is used to locate the amshaft sprocket and ensure it does not move during timing belt removal and installation.

Pin 'C' is a crankshaft/injection pump sprocket alignment pin:



Pin 'C' is used twice during the timing belt replacement process, and is used to align both the crankshaft and injection pump sprockets.



Failure to use the correct tools and adhere to the correct instructions could result in severe engine damage.

We recommend that you do not attempt timing belt replacement unless you have the full manufacturer's instructions for performing the maintenance/repair.

For more technical information please visit: partsfinder.bilsteingroup.com

bilsteingroup®