

## 0005

## **Technical Service Information**

Concerns: **71-19722-00** 

Make: Mercedes Benz

Model: Semi-ring

## Semi-ring installation instructions

## **Semi-ring installation instructions**

- ¬ Place semi-ring in groove
- ¬ Press semi-ring in place
- ¬ Trim semi-ring to size

**Note:** The excess must be determined according to material (shrinkage with an oil temperature of 150°C).



Template for cutting the semi-ring excess to size. 0.7 mm thick for stacked aramid fiber.

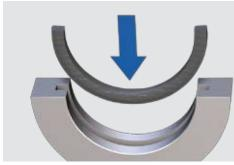
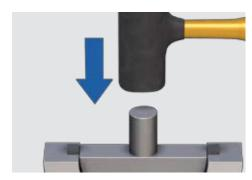


Fig. 1\_Place semi-ring in groove



 $\textbf{Fig\,2}\_\textbf{Press semi-ring into place}$ 

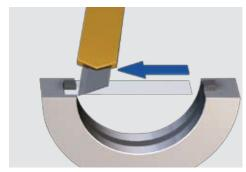


Fig. 3\_Cut semi-ring to size

VICTOR REINZ - the easiest way to get a good gasket.